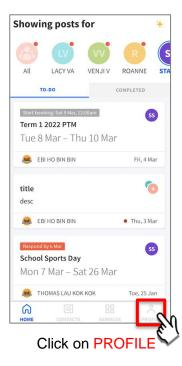
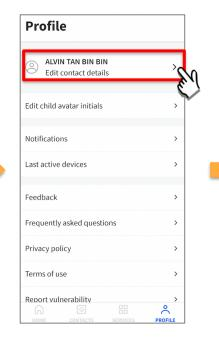
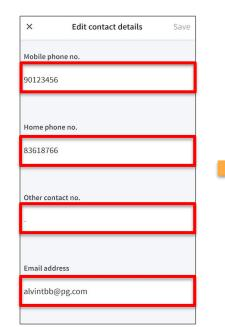
3. Update Contact Details

Update Contact Details





Click on Edit contact details



Update your contact details (you must provide at least 1 phone/contact number)



Click on Save

Update Contact Details

×	Edit contact details	Save	
\oslash	Your contact details have been saved.		
Mobile phone no.			
91234567			
Home phone no.			
83618766			
Other contact no.			
-			
Email address			
alvintbb@pg.com			

Contact details successfully edited

Update Contact Details

Subject	Body
Contact Details Updated	Dear Parent,
opulleu	Your contact details were recently updated.
	When: [DD Mmm YYYY, HH:MM am/pm (e.g. 8 May 2019, 9:02 am - no leading zero for Day and Hour)]
	Device used: [Device Model/OS (if no Device Model)]
	If you did not make this change, please contact your child's school for help.
	To undo this change, go to [Profile > Edit contact details].
	Cheers,
	Parents Gateway Team
	Parents Gateway
	This is an auto-generated e-mail. Please do not reply directly to this email.

Parents/Legal Guardians/ Authorised Caregivers will receive this *Email Notification* when they have updated their contact details in the Parents Gateway App.

This is an added safety measure to the current "Update Contact Details" feature whereby Parents/Legal Guardians/Authorised Caregivers can update their mobile, residential/other contact numbers and change of email address.

Copyright © Ministry of Education, Singapore.